



Wilkhahn



Digital-brochure-340-Chassis-02-SR-190219-1142

Designs



Chassis.

Virtually no other chair has caused more of a stir in the design world than multipurpose chair Chassis. And it's no surprise. Because the distinctive and ground-breaking design of the frame, consisting of deep-drawn sheet steel, indicates a highly innovative manufacturing process called space frame technology from the automotive industry. This technology combines elastic comfort, durability and strength with the precision and elegance of a fascinating design. The combination of a variety of unitary, membrane-like seat- and backrest-shells produces models that set any design concept apart. Available in monochrome versions with through-dyed plastic shells, or covered with robust, informal or elegant fabrics, or perhaps with slim-line upholstery and covered with leather, Chassis is a trendsetting statement in any backdrop. It's an ideal choice for meeting rooms, recreational areas, workshops and studios, customer service areas, hotel rooms, restaurants or conferences. Quite simply, it's a chair for contemporary life styles.

Design: Stefan Diez


Views and references (2/2)


details

Designs

Accessorie otherite Models


Awards, standards





Wilkhahn

Chassis. 340 range. Technical details.



Function Function Four-leg, lightweight multipur-pose chair for meeting rooms, informal meeting spaces, cafeterias, showrooms, customer service areas, hotels or dining rooms.

Frame Frame made of three-dimension-al, deep-drawn, extremely strong sheet steel, coated in graphite black, concrete-grey, grey-white, signal white, fire red or brown-green. Black plastic multipurpose glides for all turges of flooring glides for all types of flooring. Model 341/7 (outdoor variant) with extra coating to protect from corrosion. Only in combination with a black coated frame and black chall black shell.

Seat and backrest

Seat and DacKrest Unitary seat and backrest shell made of finely grained plastic (model 341/1) or with a textile cover (model 341/5) or fully uphol-stered with cut foam, covered in leather, rear of shell covered in leather (model 241/6) leather (model 341/6).

Subject to change.

Chassis. 340 range. Product types.

Wilkhahn



RAL colours graphite black, cement grey, grey white, signal white, flame red or brown-green

You can find our current fabric collection in our media center. The digital sample colours differ from the originals.



341/6 Multipurpose chair leather-covered fully upholstered, not stackable, frame coated

Seat and backrest shells

Black, grey, white plastic

341/7 Outdoor multipurpose chair stackable 4-high free-standing, frame coated

Upholstery material

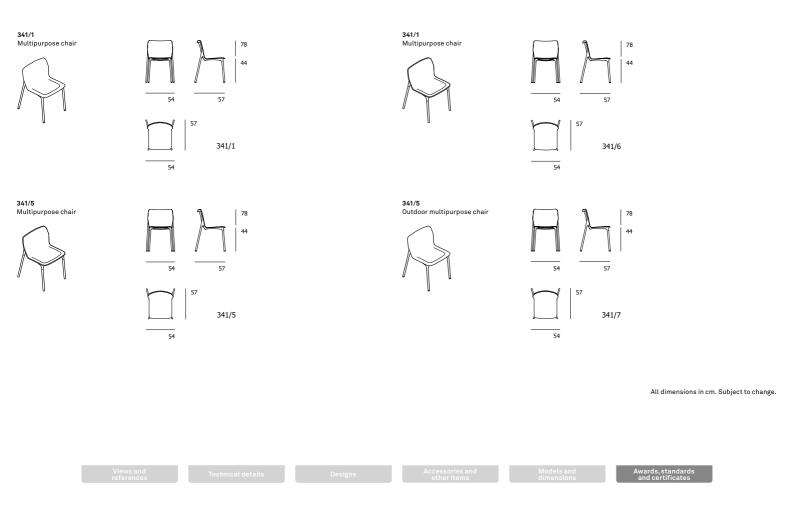


C2 \mid C3 \mid 74 \mid You can find all upholstery materials and more colours in our media center

Chassis. 340 range. Models and dimensions.

Wilkhahn

Wilkhahn



Chassis. 340 range. Awards/standards/certificates.



Environment and product

The designer's idea is the beginning of the story. Like a stylish and elegant bicycle saddle, the new chair is to combine technical stability and precision with comfort and a contoured shape. The result is a lightweight, comfortable and easy to handle four-legged chair, where the structure and the shell fuse to become a distinctive unit with a strong appeal. Lucid, but still organic, contoured but still lightweight, technically precise, but still natural.

- Thanks to the deep-drawing procedures, thin sheet metal is used as the frame's material. In this case, the strength is not produced by the thickness of the material, but by moulding it in small radii. The press uses 300 tonnes of pressure to pull the pre-cut fine sheet steel in one piece to make the seat and backrest shell. Geometry, cut-out parts, pressure, speed and damping are perfectly attuned in the process.
- The exchangeable seat and backrest shell, made of finely grained polypropylene, is also industrial design at its best. With a patented, concealed connection method it's placed, using a form-fit procedure, to the frame which is then lent even more stability.
- Just two materials are used, therefore complying with the demand for a few, pure and recyclable
 materials. Sheet steel is easily available and can be recycled without any loss of quality. Polypropylene
 can be recycled into plastic granulate.
- The lasered croppings of metal are used to produce the four connecting points, so that virtually no
 wastage is created. Therefore, this process is very economical on materials and saves on weight.
- The power coating is free of solvents and guarantees longlasting surface quality.
- The seat shell is easy to exchange, so that Chassis can be given a brand-new look and adapt to different backdrops.



inmind

256, Kifisias Ave. 15231 Chalandri, Athe

-30 210 614 1550 nfo@inmind.com.gr

inmind.com.gr